https://prom-nasos.pro https://bts.net.ua https://prom-nasos.com.ua +38 095 656-37-57, +38 067 360-71-01, +38 063 362-12-31, info@prom-nasos.pro



Catalog Forklift Truck
FD series - Diesel Forklift Truck
FGL series - Gasoline/LPG Forklift Truck

https://bts.net.ua



1.0T-1.8T Diesel/Gasoline/LPG



2.0T/2.5T
Diesel Forklift Truck



2.0T/2.5T
Gasoline/LPG Forklift Truck



3.0T/3.5T
Diesel Forklift Truck



3.0T/3.5T Gasoline/LPG Forklift Truck



4.0T/4.5T/5.0T Diesel Forklift Truck



6.0T/7.0T
Diesel Forklift Truck



8.0T/10.0T
Diesel Forklift Truck

# 1.0T-1.8T Diesel/Gasoline/LPG forklift truck



### PRODUCT DESCREPTION

1.0T/1.5T/1.8T Diesel/Gasoline/LPG Forklift Truck Description

- 1. Wide-view mast
- 2. Wide-view mast gives the operator an enhanced forward visibility, which adds great to the efficiency and safety of operator.
- 3. 2. High-strength overhead guard
- 4. Specially designed solid over-head guard provides additional security for the operator.
- 5. 3. Ergonomics seat
- 6. Designed according to ergonomic principles, makes operation much comfortable and also relieves the fatigue caused by long time continuous operation.

#### 4. Reliable instruments

The instruments offer an easy access to the working condition of the truck, thus makes handling process more efficient and safe.

### 1.0T/1.5T/1.8T Diesel/Gasoline/LPG Forklift Truck Feauture

1.Environment friendliness

Low noise and exhaust emissions make Noelift forklift environment friendliness.

2.Outstanding comfort

Operation comfort is improved through ergonomic design, enlarged operation space and reasonable layout.

3. Safety and reliability

It is designed to be thougher and more durable

4. Easy maintenance

It is easy to carry out maintenance and thus prolongs truck service life.

5.Excellent working efficiency

The operating performance and efficiency are improved.

### 1.0T/1.5T/1.8T Diesel/Gasoline/LPG Forklift TruckSpecifiction

Model		Unit	FD10	FD15	FD18		
Power type				Diesel			
Rated capacity		kg	1000	1500	1800		
Load center		mm		500			
Operator type				Drive in seat			
Max.lift height of fork(sta	ndard)	mm	3000	3000	3000		
Height of mast (standard)		mm	1985	1985	1985		
Free lift height(standard)	- V	mm	125	125	125		
overhead guard height		mm		2070			
Length with fork		mm	920	920	920		
Overall width		mm	1070	1070	1070		
Fork size		mm	920X100X35	920X100X35	920X100X40		
Total weight		kg	2280	2680	2890		
Quantity of wheels				2X/2			
Type of tyres				Penumatic tire	s		
Tires	Front		6.50-10-10PR	6.50-10-10PR	6.50-10-10PR		
illes	Rear		5.00-8-10PR	5.00-8-10PR	5.00-8-10PR		
Driving Brake			hy	ydraumatic pedal			
Parking Brake			Me	echanical man	ual		
Tanking brake			141.	- Criainodi Illani	W W 1		

# 1.0T/1.5T/1.8T Diesel/Gasoline/LPG Forklift Truck Engine Option



### YANMAR

Type:WC3
Model:4TNE92(EuIII/EPAIII )
Rated output:33kw/2450rpm
Rated torque:150N·m/1600rpm
No. of cylinder:4
Bore×Stroke:92×110mm
Displacement:2.659L





Type:GI3
Model:NB485
Rated output:30kw/2600rpm
Rated torque:
131N-m/1700-1900rpm
No. of cylinder:4
Bore×Stroke:85×100mm
Displacement:2.27L



### GCT

Type:WB3 Model: K21

Rated output: 31.2kw/2250rpm Rated torque:143.7N-m/1800rpm

No. of cylinder:4 Bore×Stroke:89x83mm Displacement:2.065L



### ISUZU

Type:WB3 Model:C240-PKJ30 (EulII) Rated output:34.6kw/2500rpm Rated torque:139N·m/1800rpm No. of cylinder:4

Bore×Stroke:86×102mm Displacement:2.369L





# 2.0T/2.5T Diesel Forklift Truck



### PRODUCT DESCREPTION

2.0T/2.5T Diesel Forklift Truck Feature

1.Environment friendliness

Low noise and exhaust emissions make Noelift forklift environment friendliness.

2.Outstanding comfort

Operation comfort is improved through ergonomic design, enlarged operation space and reasonable layout.

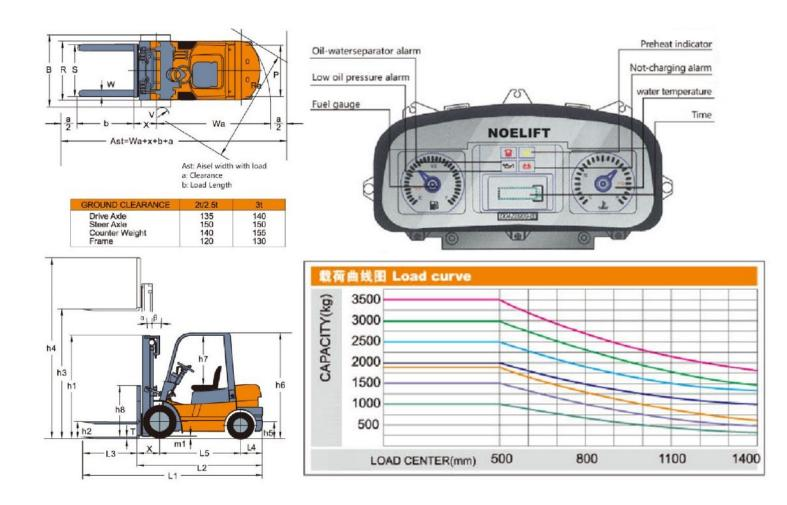
3. Safety and reliability

It is designed to be thougher and more durable

4. Easy maintenance

It is easy to carry out maintenance and thus prolongs truck service life.

5.Excellent working efficiency



# 2.0T/2.5T Diesel Forklift Truck Sepcificaion

Model		Unit	FD20	FD25
Power type			Die	esel
Rated capacity		kg	2000	2500
Load center		mm	5	00
Operator type			Drive	in seat
Max.lift heigh	t of fork(standard)	mm	3000	3000
Height of mast	(standard)	mm	2000	2000
Free lift height	t(standard)	mm	170	170
overhead gua	rd height	mm	2070	2070
Length with fo	rk	mm	3422/2502	3646/2576
Front overhan	g	mm	477	477
Overall width		mm	1170	1170
Fork size		mm	920X100X45	1070X100X45
Total weight		kg	3320	3680
Type of tyres			Penum	atic tires
Tires	Front		7.00-12-12PR	7.00-12-12PR
illes	Rear		6.00-9-10PR	6.00-9-10PR

# 2.0T/2.5T Diesel Forklift Truck Mast Specifiction

2-3.5t W	IDE VIEW STANDAN	D MAST											
Mast	mast lifting height	capa	city (load c	enter 500m	m)(kg)	mast o	lrop (	mm)	tilting angles	fork	lift tota	al weight	(kg)
Model	(mm)	FD20	FD25	FD30	FD35	2-2.5t	3t	3.5t	F/R	FD20	FD25	FD30	FD35
M200	2000	2000	2500	3000	3500	1500	1570	1680	6/12	3235	3595	4180	4600
M250	2500	2000	2500	3000	3500	1750	1820	1930	6/12	3280	3640	4235	4650
M300	3000	2000	2500	3000	3500	2000	2070	2180	6/12	3320	3680	4270	4700
M330	3300	2000	2500	3000	3500	2150	2220	2330	6/12	3350	3708	4295	4730
M350	3500	2000	2500	3000	3500	2250	2320	2430	6/12	3365	3725	4320	4750
M370	3700	2000	2500	3000	3500	2350	2420	2530	6-6*6-12	3385	3745	4330	4770
M400	4000	2000	2500	3000	3200*3500	2550	2620	2730	6-6*6-12	3450	3810	4390	4840
M425	4250	1900*2000	2250*2500	2850*3000	3100*3200	2675	2745	2855	6-6*6-12	3470	3830	4410	4870
M450	4500	1800*1900	2150*2400	27503000	3000*3050	2800	2870	2980	6-6*6-12	3490	3850	4435	4890
M500	5000	1600*1700	1650*2200	2400*2850	2500*2850	3050	3120	3230	6-6*6-6	3535	3895	4475	4940
M550	5500	*1600	*1950	*2400	*2500	3350	3420	3530	*3-6	3730	4085	4645	5145
M600	6000	*1500	*1800	*2200	*2300	3600	3670	3780	*3-6	3770	4130	4695	5185

			1000													
2-3.5t W	IDE VIEW FULL FREE	2-STAGE MA	AST			-		170								
Mast	mast lifting height	capa	city (load c	enter 500mr	n) (kg)	mast c	lrop (	mm)	mast dro	p (mr	n)	tilting	for	klift to	tal wei	ght
Model	(mm)	FD20	FD25	FD30	FD35	2-2.5t	3t	3.5t	2-2.5t	3t	3.5t	angles	FD20	FD25	FD30	FD35
ZM200	2000	2000	2500	3000	3500	1495	1570	1680	495	350	560	6/12	3285	3645	4230	4670
ZM250	2500	2000	2500	3000	3500	1745	1820	1930	745	600	710	6/12	3330	3690	4270	4720
ZM300	3000	2000	2500	3000	3500	1995	2070	2180	995	850	960	6/12	3370	3730	4320	4770
ZM330	3300	2000	2500	3000	3500	2145	2220	2330	1145	1000	1100	6/12	3400	3760	4345	4795
78.4250	3500	2000	2500	2000	2500	2245	2220	2420	1045	1100	1210	6-6	2415	2775	4255	4015
ZM350	3500	2000	2500	3000	3500	2245	2320	2430	1245	1100	1210	*6-12	3415	3775	4365	4815
71.4070	2700	2000	2522	2000	2500	2270	2422	2520	4070	4005	4005	6-6	2420	2700	4000	4005
ZM370	3700	2000	2500	3000	3500	2370	2420	2530	1370	1225	1335	*6-12	3430	3790	4380	4835
714400	4000	2000	2500	2000	3200	2545	2520	2720	4545	1400	1510	6-6	2405	2055	4450	4000
ZM400	4000	2000	2500	3000	*3500	2545	2620	2730	1545	1400	1510	*6-12	3495	3855	4450	4900
71.4405	4050	1900	2250	2850	3100	2672	2745	2055	4.570	4505	4.505	6-6	2545	2020		
ZM425	4250	*2000	*2500	*3000	*3200	2670	2745	2855	1670	1525	1635	*6-12	3515	3830	4475	4925
70.4450	4500	1800	2150	2750	3000	2705	2070	2000	4705	4.550	4765	6-6	2540	2000	4405	4050
ZM450	4500	*1900	*2400	3000	*3050	2795	2870	2980	1795	1650	1765	*6-6	3540	3900	4495	4950
71.550	5000	1600		2500	2245			2045		2242	** *	2522	2010			
ZM500	5000	*1700	*2200	*2850	*2850	3045	3120	3230	2045	920	2010	*3-6	3580	3940	4540	5000
ZM550	5500	*1600	*1950	*2400	*2500	3345	3420	3530	2345	2200	2310	*3-6	3770	4130	4730	5195
ZM600	6000	*1500	*1800	*2200	*2300	3595	3670	3780	2595	2450	2560	*3-6	3815	4175	4775	5250

2-3.5t W	IDE VIEW FULL FREE	3-STAGE MA	\ST													
Mast	mast lifting height	capac	ity (load o	enter 500mr	n) (kg)	mast	drop (	mm)	free liftin	ng heig	ht	tilting	forklift	total v	veight	(kg)
Model	(mm)	FD20	FD25	FD30	FD35	2-2.5t	3t	3.5t	2-2.5t	3t	3.5t	angles	FD20	FD25	FD30	FD35
ZSM360	3600	2000	2400	2900	3300	1795	1946	1985	755	670	710	6-6 *6-6	3540	3900	4510	4825
ZSM400	4000	1900	2400	2900	3300	1920	2065	2115	880	795	845	6-6 *6-6	3570	3930	4540	4855
ZSM435	4350	1850 *1900	2200 *2400	2800 *2900	2900 *3000	2045	2190	2240	1005	920	970	6-6 *6-6	3600	3960	4565	4880
ZSM450	4500	1750 *1800	2150 *2300	2700 *2800	2800 *2900	2095	2240	2340	1055	970	1070	6-6 *6-6	3610	3970	4580	4895
ZSM470	4700	1720 *1800	2000 *2300	2600 *2800	_	2160	2240	1	1120	970	_	6-6 *6-6	3625	3985	4600	4915
ZSM480	4800	1700 *1800	1950 *2300	2500 *2800	2600 *2900	2195	2340	2440	1155	1070	1170	6-6 *6-6	3630	3990	4620	4935
ZSM500	5000	1600 *1750	1650 *2250	2400 *2750	2450 *2850	2295	2440	2565	1255	1170	1295	6-6 *6-6	3655	4015	4645	4960
ZSM540	5400	1450 *1700	1500 *2150	2250 *2650	2300 *2700	2420	2565	2665	1380	1295	1395	3-6 *3-6	3685	4045	4675	4990
ZSM600	6000	950 *1600	1000 *1800	1500 *2100	1550 *2200	2645	2790	2885	1605	1520	1615	3-6 *3-6	3765	4125	4765	5085

# 2.0T/2.5T Diesel Forklift Truck Engine Option



#### **MITSUBISHI**

Type:WO3
Model:S4S (EuIII/EPAIII)
Rated output:38.5kw/2300rpm
Rated torque:
182N·m/1800rpm
No. of cylinder:4
Bore×Stroke:94×120mm
Displacement:3.331L



#### YANMAR

Type:WE3 Model:4TNE98(EuIII/EPAIII) Rated output:42.1kw/2300rpm Rated torque: 186-206N-m/1700rpm No. of cylinder:4 Bore×Stroke:98×110mm Displacement:3.318L



### ISUZU

Type:WB3
Model: C240-PKJ30 (EulII)
Rated output:34.6kw/2500rpm
Rated torque:139N-m/1800rpm
No. of cylinder:4
Bore×Stroke:86×102mm
Displacement:2.369L



### **XINCHAI**

Type:GF3/GB3 Model: C490 (EuIII/EPAIII)/A490 Rated output:36.8kw/2650rpm Rated torque: 156/148N-m/1700-1900rpm No. of cylinder:4 Bore×Stroke:90x105 / 90x100mm Displacement:2.67 / 2.54L



#### **XINCHAI**

Model: A498BT1 (EuIII/EPAIII) Rated output: 36.8kw/2400rpm Rated torque: 186N-m/1600-1800rpm No. of cylinder: 4 Bore×Stroke: 98×105mm Displacement: 3.168L





# 2.0T/2.5T Gasoline/LPG forklift truck



### PRODUCT DESCREPTION

2.0T/2.5T Gasoline/LPG Forklift TruckFeature

1.Environment friendliness

Low noise and exhaust emissions make Noelift forklift environment friendliness.

2.Outstanding comfort

Operation comfort is improved through ergonomic design, enlarged operation space and reasonable layout.

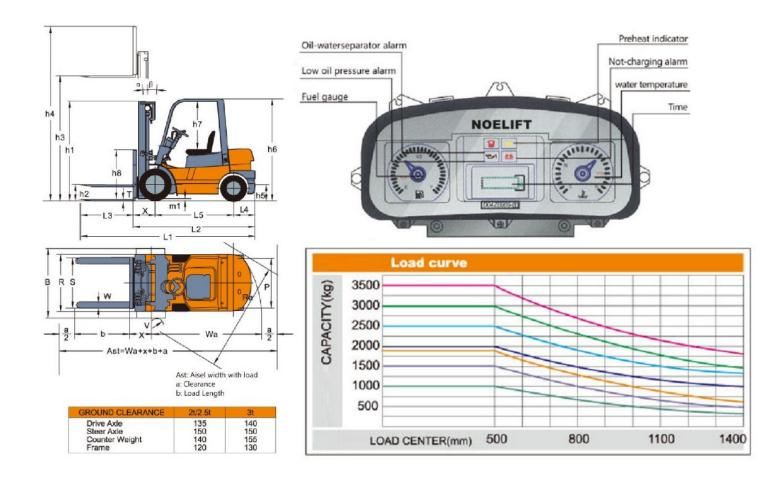
3. Safety and reliability

It is designed to be thougher and more durable

4. Easy maintenance

It is easy to carry out maintenance and thus prolongs truck service life.

5.Excellent working efficiency



# 2.0T/2.5T Gasoline/LPG Forklift TruckSpecifiction

Model		Unit	FGL20	FGL25
Power type			Gasoline/Lique	fied gas/Natural
Rated capacity		kg	2000	2500
Load center		mm	5	00
Operator type			Drive	in seat
Height of mast (standard)		mm	2000	2000
Free lift height(standard)		mm	170	170
Height of Load-backrest		mm	995	995
Length with fork		mm	3422/2502	3646/2576
Wheel base		mm	1600	1600
Overall width		mm	1170	1170
The distance between fork	s	mm	1024/200	1024/200
Mast tilt angle		deg	6°/	12°
Fork size		mm	920X100X45	1070X100X45
Total weight		kg	3320	3680
Quantity of wheels			2X	/2
Type of tyres			Penuma	atic tires
Tires	Front		7.00-12-12PR	7.00-12-12PR
illes	Rear		6.00-9-10PR	6.00-9-10PR
Driving Brake			hydraum	atic pedal
Parking Brake			Mechanic	al manual

# 2.0T/2.5T Gasoline/LPG Forklift Truck Mast Specifiction

Mast	mast lifting height	capa	city (load c	enter 500mi	m) (kg)	mast o	lrop (	mm)	tilting angles	fork	dift tota	l weight(	kg)
Model	(mm)	FGL20	FGL25	FGL30	FGL35	2-2.5t	-2.5t 3t 3.		F/R	FGL20	FGL25	FGL30	FGL35
M200	2000	2000	2500	3000	3500	1500	1570	1680	6/12	3235	3595	4180	4600
M250	2500	2000	2500	3000	3500	1750	1820	1930	6/12	3280	3640	4235	4650
M300	3000	2000	2500	3000	3500	2000	2070	2180	6/12	3320	3680	4270	4700
M330	3300	2000	2500	3000	3500	2150	2220	2330	6/12	3350	3708	4295	4730
M350	3500	2000	2500	3000	3500	2250	2320	2430	6/12	3365	3725	4320	4750
M370	3700	2000	2500	3000	3500	2350	2420	2530	6-6*6-12	3385	3745	4330	4770
M400	4000	2000	2500	3000	3200*3500	2550	2620	2730	6-6*6-12	3450	3810	4390	4840
M425	4250	1900*2000	2250*2500	2850*3000	3100*3200	2675	2745	2855	6-6*6-12	3470	3830	4410	4870
M450	4500	1800*1900	2150*2400	27503000	3000*3050	2800	2870	2980	6-6*6-12	3490	3850	4435	4890
M500	5000	1600*1700	1650*2200	2400*2850	2500*2850	3050	3120	3230	6-6*6-6	3535	3895	4475	4940
M550	5500	*1600	*1950	*2400	*2500	3350	3420	3530	*3-6	3730	4085	4645	5145
M600	6000	*1500	*1800	*2200	*2300	3600	3670	3780	*3-6	3770	4130	4695	5185

2-3.5t W	IDE VIEW FULL FREE	2-STAGE MA	AST													
Mast	mast lifting height	capa	city (load c	enter 500mr	m) (kg)	mast o	lrop (	mm)	mast dro	p (mr	n)	tilting	forklif	t total v	veight	(kg)
Model	(mm)	FGL20	FGL25	FGL30	FGL35	2-2.5t	3t	3.5t	2-2.5t	3t	3.5t	angles	FGL20	FGL25	FGL30	FGL35
ZM200	2000	2000	2500	3000	3500	1495	1570	1680	495	350	560	6/12	3285	3645	4230	4670
ZM250	2500	2000	2500	3000	3500	1745	1820	1930	745	600	710	6/12	3330	3690	4270	4720
ZM300	3000	2000	2500	3000	3500	1995	2070	2180	995	850	960	6/12	3370	3730	4320	4770
ZM330	3300	2000	2500	3000	3500	2145	2220	2330	1145	1000	1100	6/12	3400	3760	4345	4795
ZM350	3500	2000	2500	3000	3500	2245	2320	2430	1245	1100	1210	6-6 *6-12	3415	3775	4365	4815
ZM370	3700	2000	2500	3000	3500	2370	2420	2530	1370	1225	1335	6-6 *6-12	3430	3790	4380	4835
ZM400	4000	2000	2500	3000	3200 *3500	2545	2620	2730	1545	1400	1510	6-6 *6-12	3495	3855	4450	4900
ZM425	4250	1900 *2000	2250 *2500	2850 *3000	3100 *3200	2670	2745	2855	1670	1525	1635	6-6 *6-12	3515	3830	4475	4925
ZM450	4500	1800 *1900	2150 *2400	2750 3000	3000 *3050	2795	2870	2980	1795	1650	1765	6-6 *6-6	3540	3900	4495	4950
ZM500	5000	1600 *1700	1650 *2200	2400 *2850	2500 *2850	3045	3120	3230	2045	920	2010	*3-6	3580	3940	4540	5000
ZM550	5500	*1600	*1950	*2400	*2500	3345	3420	3530	2345	2200	2310	*3-6	3770	4130	4730	5195
ZM600	6000	*1500	*1800	*2200	*2300	3595	3670	3780	2595	2450	2560	*3-6	3815	4175	4775	5250

2-3.5t W	2-3.5t WIDE VIEW FULL FREE 3-STAGE MAST															
Mast	mast lifting height	capac	city (load c	enter 500mr	n) (kg)	mast o	drop (	mm)	free lifti	ng heig	ht	tilting	forklif	ft total v	veight	(kg)
Model	(mm)	FGL20	FGL25	FGL30	FGL35	2-2.5t	3t	3.5t	2-2.5t	3t	3.5t	angles	FGL20	FGL25	FGL30	FGL35
ZSM360	3600	2000	2400	2900	3300	1795	1946	1985	755	670	710	6-6 *6-6	3540	3900	4510	4825
ZSM400	4000	1900	2400	2900	3300	1920	2065	2115	880	795	845	6-6 *6-6	3570	3930	4540	4855
ZSM435	4350	1850 *1900	2200 *2400	2800 *2900	2900 *3000	2045	2190	2240	1005	920	970	6-6 *6-6	3600	3960	4565	4880
ZSM450	4500	1750 *1800	2150 *2300	2700 *2800	2800 *2900	2095	2240	2340	1055	970	1070	6-6 *6-6	3610	3970	4580	4895
ZSM470	4700	1720 *1800	2000 *2300	2600 *2800	_	2160	2240	_	1120	970	1	6-6 *6-6	3625	3985	4600	4915
ZSM480	4800	1700 *1800	1950 *2300	2500 *2800	2600 *2900	2195	2340	2440	1155	1070	1170	6-6 *6-6	3630	3990	4620	4935
ZSM500	5000	1600 *1750	1650 *2250	2400 *2750	2450 *2850	2295	2440	2565	1255	1170	1295	6-6 *6-6	3655	4015	4645	4960
ZSM540	5400	1450 *1700	1500 *2150	2250 *2650	2300 *2700	2420	2565	2665	1380	1295	1395	3-6 *3-6	3685	4045	4675	4990
ZSM600	6000	950 *1600	1000 *1800	1500 *2100	1550 *2200	2645	2790	2885	1605	1520	1615	3-6 *3-6	3765	4125	4765	5085

# 2.0T/2.5T Gasoline/LPG Forklift Truck Engine Option



### **CHINESE BRAND**

Type:GA3 Model: 491GP

Rated output: 41kw/2800rpm

Rated torque:

161N·m/1800-2200rpm

No. of cylinder:4

Bore×Stroke:91×86mm Displacement:2.237L



## GCT

Type:WA5 Model: K25

Rated output: 37.4kw/2300rpm Rated torque:171.2N·m/1600rpm

No. of cylinder:4

Bore×Stroke:89x100mm Displacement:2.488L

## 2.0T/2.5T Gasoline/LPG Forklift Truck Details





















# 3.0T/3.5T Diesel Forklift Truck



### PRODUCT DESCREPTION

3.0T/3.5T Diesel Forklift Truck Feature 1.Environment friendliness

Low noise and exhaust emissions make Noelift forklift environment friendliness.

2.Outstanding comfort

Operation comfort is improved through ergonomic design, enlarged operation space and reasonable layout.

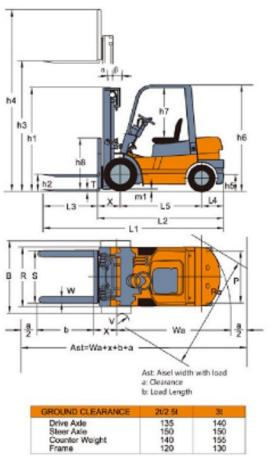
3. Safety and reliability

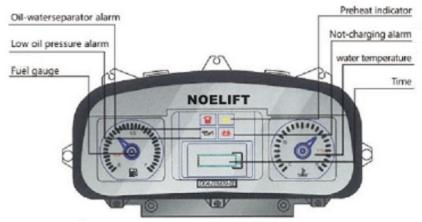
It is designed to be thougher and more durable

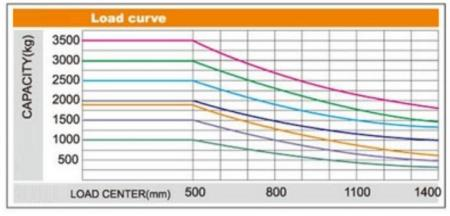
4.Easy maintenance

It is easy to carry out maintenance and thus prolongs truck service life.

5.Excellent working efficiency







# 3.0T/3.5T Diesel Forklift Truck Sepcifiction

Model		Unit	FD30	FD35
Power type			Die	sel
Rated capacit	у	kg	3000	3500
Load center		mm	50	00
Operator type	2		Drive	in seat
Max.lift heigh	ht of fork(standard)	mm	3000	3000
Height of mas	t (standard)	mm	2065	2180
Free lift heigh	nt(standard)	mm	160	170
overhead gua	ard height	mm	2090	2090
Length with fo	ork	mm	3752/2682	3763/2693
Front overhar	ng	mm	479	498
Overall width		mm	1225	1225
Fork size		mm	1070X125X45	1070X125X45
Total weight		kg	4270	4700
Type of tyres			Penuma	atic tires
Rated capacity Load center Operator type Max.lift height Height of mast Free lift height overhead guar Length with for Front overhang Overall width Fork size Fotal weight	Front		28X9-15-12PR	28X9-15-12PR
	Rear		6.50-10-10PR	6.50-10-10PR

# 3.0T/3.5T Diesel Forklift Truck Mast Specifiction

2-3.5t W	IDE VIEW STANDAN	D MAST											
Mast	mast lifting height	capa	city (load o	enter 500m	m)(kg)	mast o	drop (	mm)	tilting angles	fork	lift tota	al weight	(kg)
Model	(mm)	FD20	FD25	FD30	FD35	2-2.5t	3t	3.5t	F/R	FD20	FD25	FD30	FD35
M200	2000	2000	2500	3000	3500	1500	1570	1680	6/12	3235	3595	4180	4600
M250	2500	2000	2500	3000	3500	1750	1820	1930	6/12	3280	3640	4235	4650
M300	3000	2000	2500	3000	3500	2000	2070	2180	6/12	3320	3680	4270	4700
M330	3300	2000	2500	3000	3500	2150	2220	2330	6/12	3350	3708	4295	4730
M350	3500	2000	2500	3000	3500	2250	2320	2430	6/12	3365	3725	4320	4750
M370	3700	2000	2500	3000	3500	2350	2420	2530	6-6*6-12	3385	3745	4330	4770
M400	4000	2000	2500	3000	3200*3500	2550	2620	2730	6-6*6-12	3450	3810	4390	4840
M425	4250	1900*2000	2250*2500	2850*3000	3100*3200	2675	2745	2855	6-6*6-12	3470	3830	4410	4870
M450	4500	1800*1900	2150*2400	27503000	3000*3050	2800	2870	2980	6-6*6-12	3490	3850	4435	4890
M500	5000	1600*1700	1650*2200	2400*2850	2500*2850	3050	3120	3230	6-6*6-6	3535	3895	4475	4940
M550	5500	*1600	*1950	*2400	*2500	3350	3420	3530	*3-6	3730	4085	4645	5145
M600	6000	*1500	*1800	*2200	*2300	3600	3670	3780	*3-6	3770	4130	4695	5185

2-3.5t W	IDE VIEW FULL FREE	2-STAGE MA	AST													
Mast	mast lifting height	capa	city (load c	enter 500mr	n) (kg)	mast	lrop (	mm)	mast dro	p (mr	n)	tilting	for	klift to	tal wei	ght
Model	(mm)	FD20	FD25	FD30	FD35	2-2.5t	3t	3.5t	2-2.5t	3t	3.5t	angles	FD20	FD25	FD30	FD35
ZM200	2000	2000	2500	3000	3500	1495	1570	1680	495	350	560	6/12	3285	3645	4230	4670
ZM250	2500	2000	2500	3000	3500	1745	1820	1930	745	600	710	6/12	3330	3690	4270	4720
ZM300	3000	2000	2500	3000	3500	1995	2070	2180	995	850	960	6/12	3370	3730	4320	4770
ZM330	3300	2000	2500	3000	3500	2145	2220	2330	1145	1000	1100	6/12	3400	3760	4345	4795
ZM350	3500	2000	2500	3000	3500	2245	2320	2430	1245	1100	1210	6-6 *6-12	3415	3775	4365	4815
ZM370	3700	2000	2500	3000	3500	2370	2420	2530	1370	1225	1335	6-6 *6-12	3430	3790	4380	4835
ZM400	4000	2000	2500	3000	3200 *3500	2545	2620	2730	1545	1400	1510	6-6 *6-12	3495	3855	4450	4900
ZM425	4250	1900 *2000	2250 *2500	2850 *3000	3100 *3200	2670	2745	2855	1670	1525	1635	6-6 *6-12	3515	3830	4475	4925
ZM450	4500	1800 *1900	2150 *2400	2750 3000	3000 *3050	2795	2870	2980	1795	1650	1765	6-6 *6-6	3540	3900	4495	4950
ZM500	5000	1600 *1700	1650 *2200	2400 *2850	2500 *2850	3045	3120	3230	2045	920	2010	*3-6	3580	3940	4540	5000
ZM550	5500	*1600	*1950	*2400	*2500	3345	3420	3530	2345	2200	2310	*3-6	3770	4130	4730	5195
ZM600	6000	*1500	*1800	*2200	*2300	3595	3670	3780	2595	2450	2560	*3-6	3815	4175	4775	5250

2-3.5t W	2-3.5t WIDE VIEW FULL FREE 3-STAGE MAST															
Mast	mast lifting height	capac	city (load o	enter 500mr	ter 500mm )(kg)			mast drop (mm)		free lifting height			tilting forklift		total weight (k	
Model	(mm)	FD20	FD25	FD30	FD35	2-2.5t	3t	3.5t	2-2.5t	3t	3.5t	angles	FD20	FD25	FD30	FD35
ZSM360	3600	2000	2400	2900	3300	1795	1946	1985	755	670	710	6-6 *6-6	3540	3900	4510	4825
ZSM400	4000	1900	2400	2900	3300	1920	2065	2115	880	795	845	6-6 *6-6	3570	3930	4540	4855
ZSM435	4350	1850 *1900	2200 *2400	2800 *2900	2900 *3000	2045	2190	2240	1005	920	970	6-6 *6-6	3600	3960	4565	4880
ZSM450	4500	1750 *1800	2150 *2300	2700 *2800	2800 *2900	2095	2240	2340	1055	970	1070	6-6 *6-6	3610	3970	4580	4895
ZSM470	4700	1720 *1800	2000 *2300	2600 *2800	_	2160	2240	_	1120	970	_	6-6 *6-6	3625	3985	4600	4915
ZSM480	4800	1700 *1800	1950 *2300	2500 *2800	2600 *2900	2195	2340	2440	1155	1070	1170	6-6 *6-6	3630	3990	4620	4935
ZSM500	5000	1600 *1750	1650 *2250	2400 *2750	2450 *2850	2295	2440	2565	1255	1170	1295	6-6 *6-6	3655	4015	4645	4960
ZSM540	5400	1450 *1700	1500 *2150	2250 *2650	2300 *2700	2420	2565	2665	1380	1295	1395	3-6 *3-6	3685	4045	4675	4990
ZSM600	6000	950 *1600	1000 *1800	1500 *2100	1550 *2200	2645	2790	2885	1605	1520	1615	3-6 *3-6	3765	4125	4765	5085

# 3.0T/3.5T Diesel Forklift Truck Engine Option



#### **MITSUBISHI**

Type:W03 Model:S4S (EuIII/EPAIII) Rated output:38.5kw/2300rpm Rated torque: 182N·m/1800rpm No. of cylinder:4 Bore×Stroke:94×120mm Displacement:3.331L



#### **YANMAR**

Type:WE3 Model:4TNE98(EuIII/EPAIII) Rated output:42.1kw/2300rpm Rated torque: 186-206N·m/1700rpm No. of cylinder:4 Bore×Stroke:98×110mm Displacement:3.318L



#### ISUZU

Type:WB3 Model: C240-PKJ30 (EuIII) Rated output:34.6kw/2500rpm Rated torque:139N-m/1800rpm No. of cylinder:4 Bore×Stroke:86×102mm Displacement:2.369L



#### **XINCHAI**

Type:GF3/GB3
Model:C490 (EuIII/EPAIII)/A490
Rated output:36.8kw/2650rpm
Rated torque:
156/148N·m/1700-1900rpm
No. of cylinder:4
Bore×Stroke:90×105 / 90x100mm
Displacement:2.67 / 2.54L



#### **XINCHAI**

Type:GJ3 Model:A498BT1 (EuIII/EPAIII) Rated output:36.8kw/2400rpm Rated torque: 186N·m/1600-1800rpm No. of cylinder:4 Bore×Stroke:98×105mm Displacement:3.168L





# **3.0T/3.5T Diesel Forklift Truck Options**

















# 3.0T/3.5T Gasoline/LPG Forklift Truck Feature



### PRODUCT DESCREPTION

3.0T/3.5T Gasoline/LPG Forklift Truck Feature

1. Environment friendliness

Low noise and exhaust emissions make Noelift forklift environment friendliness.

2. Outstanding comfort

Operation comfort is improved through ergonomic design, enlarged operation space and reasonable layout.

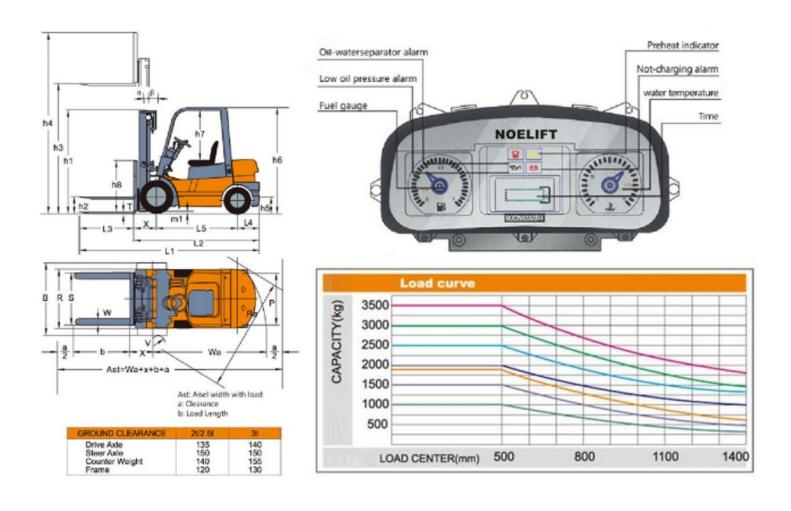
3. Safety and reliability

It is designed to be thougher and more durable

4. Easy maintenance

It is easy to carry out maintenance and thus prolongs truck service life.

5. Excellent working efficiency



# 3.0T/3.5T Gasoline/LPG Forklift Truck Specifiction

Model		Unit	FGL30	FGL35			
Power type			Gasoline/Liquef	ied gas/Natural gas			
Rated capacity		kg	3000	3500			
Load center		mm	ţ	500			
Operator type			Drive in seat				
Height of mast	(standard)	mm	2065	2180			
Free lift height	t(standard)	mm	160	170			
Height of Load	-backrest	mm	1227	1222			
Length with fo	rk	mm	3752/2682	3763/2693			
Wheel base		mm	1700	1700			
Overall width		mm	1225	1225			
The distance b	etween forks	mm	1060/250	1060/250			
Mast tilt angle		deg	6°/12°				
Fork size		mm	1070X125X45	1070X125X45			
Total weight		kg	4270	4700			
Quantity of wh	neels		2)	X/2			
Type of tyres			Penum	natic tires			
Tires	Front		28X9-15-12PR	28X9-15-12PR			
illes	Rear		6.00-10-10PR	6.50-10-10PR			
Driving Brake			hydraun	natic pedal			
Parking Brake			Mechanical manual				

# 3.0T/3.5T Gasoline/LPG Forklift Truck Mast Specifiction

Mast	mast lifting height	capa	city (load c	enter 500mi	m) (kg)	mast o	lrop (	mm)	tilting angles	forklift total weight (kg)			
Model	(mm)	FGL20	FGL25	FGL30	FGL35	2-2.5t	3t	3.5t	F/R	FGL20	FGL25	FGL30	FGL35
M200	2000	2000	2500	3000	3500	1500	1570	1680	6/12	3235	3595	4180	4600
M250	2500	2000	2500	3000	3500	1750	1820	1930	6/12	3280	3640	4235	4650
M300	3000	2000	2500	3000	3500	2000	2070	2180	6/12	3320	3680	4270	4700
M330	3300	2000	2500	3000	3500	2150	2220	2330	6/12	3350	3708	4295	4730
M350	3500	2000	2500	3000	3500	2250	2320	2430	6/12	3365	3725	4320	4750
M370	3700	2000	2500	3000	3500	2350	2420	2530	6-6*6-12	3385	3745	4330	4770
M400	4000	2000	2500	3000	3200*3500	2550	2620	2730	6-6*6-12	3450	3810	4390	4840
M425	4250	1900*2000	2250*2500	2850*3000	3100*3200	2675	2745	2855	6-6*6-12	3470	3830	4410	4870
M450	4500	1800*1900	2150*2400	27503000	3000*3050	2800	2870	2980	6-6*6-12	3490	3850	4435	4890
M500	5000	1600*1700	1650*2200	2400*2850	2500*2850	3050	3120	3230	6-6*6-6	3535	3895	4475	4940
M550	5500	*1600	*1950	*2400	*2500	3350	3420	3530	*3-6	3730	4085	4645	5145
M600	6000	*1500	*1800	*2200	*2300	3600	3670	3780	*3-6	3770	4130	4695	5185

2-3.5t W	IDE VIEW FULL FREE	2-STAGE MA	<b>AST</b>													
Mast	mast lifting height	capa	city (load c	enter 500mr	n) (kg)	mast drop (mm)		mast drop (mm)			tilting	forklift total weight (kg)			(kg)	
Model	(mm)	FGL20	FGL25	FGL30	FGL35	2-2.5t	3t	3.5t	2-2.5t	3t	3.5t	angles	FGL20	FGL25	FGL30	FGL35
ZM200	2000	2000	2500	3000	3500	1495	1570	1680	495	350	560	6/12	3285	3645	4230	4670
ZM250	2500	2000	2500	3000	3500	1745	1820	1930	745	600	710	6/12	3330	3690	4270	4720
ZM300	3000	2000	2500	3000	3500	1995	2070	2180	995	850	960	6/12	3370	3730	4320	4770
ZM330	3300	2000	2500	3000	3500	2145	2220	2330	1145	1000	1100	6/12	3400	3760	4345	4795
ZM350	3500	2000	2500	3000	3500	2245	2320	2430	1245	1100	1210	6-6 *6-12	3415	3775	4365	4815
ZM370	3700	2000	2500	3000	3500	2370	2420	2530	1370	1225	1335	6-6 *6-12	3430	3790	4380	4835
ZM400	4000	2000	2500	3000	3200 *3500	2545	2620	2730	1545	1400	1510	6-6 *6-12	3495	3855	4450	4900
ZM425	4250	1900 *2000	2250 *2500	2850 *3000	3100 *3200	2670	2745	2855	1670	1525	1635	6-6 *6-12	3515	3830	4475	4925
ZM450	4500	1800 *1900	2150 *2400	2750 3000	3000 *3050	2795	2870	2980	1795	1650	1765	6-6 *6-6	3540	3900	4495	4950
ZM500	5000	1600 *1700	1650 *2200	2400 *2850	2500 *2850	3045	3120	3230	2045	920	2010	*3-6	3580	3940	4540	5000
ZM550	5500	*1600	*1950	*2400	*2500	3345	3420	3530	2345	2200	2310	*3-6	3770	4130	4730	5195
ZM600	6000	*1500	*1800	*2200	*2300	3595	3670	3780	2595	2450	2560	*3-6	3815	4175	4775	5250

2-3.5t W	2-3.5t WIDE VIEW FULL FREE 3-STAGE MAST															
Mast	mast lifting height	capac	city (load c	enter 500mr	n) (kg)	mast drop (mm)		free lifting height			tilting	forklift total weight (k			(kg)	
Model	(mm)	FGL20	FGL25	FGL30	FGL35	2-2.5t	3t	3.5t	2-2.5t	3t	3.5t	angles	FGL20	FGL25	FGL30	FGL35
ZSM360	3600	2000	2400	2900	3300	1795	1946	1985	755	670	710	6-6 *6-6	3540	3900	4510	4825
ZSM400	4000	1900	2400	2900	3300	1920	2065	2115	880	795	845	6-6 *6-6	3570	3930	4540	4855
ZSM435	4350	1850 *1900	2200 *2400	2800 *2900	2900 *3000	2045	2190	2240	1005	920	970	6-6 *6-6	3600	3960	4565	4880
ZSM450	4500	1750 *1800	2150 *2300	2700 *2800	2800 *2900	2095	2240	2340	1055	970	1070	6-6 *6-6	3610	3970	4580	4895
ZSM470	4700	1720 *1800	2000 *2300	2600 *2800	_	2160	2240	_	1120	970	_	6-6 *6-6	3625	3985	4600	4915
ZSM480	4800	1700 *1800	1950 *2300	2500 *2800	2600 *2900	2195	2340	2440	1155	1070	1170	6-6 *6-6	3630	3990	4620	4935
ZSM500	5000	1600 *1750	1650 *2250	2400 *2750	2450 *2850	2295	2440	2565	1255	1170	1295	6-6 *6-6	3655	4015	4645	4960
ZSM540	5400	1450 *1700	1500 *2150	2250 *2650	2300 *2700	2420	2565	2665	1380	1295	1395	3-6 *3-6	3685	4045	4675	4990
ZSM600	6000	950 *1600	1000 *1800	1500 *2100	1550 *2200	2645	2790	2885	1605	1520	1615	3-6 *3-6	3765	4125	4765	5085

## 3.0T/3.5T Gasoline/LPG Forklift Truck Engine Option



### **CHINESE BRAND**

Type:GA3 Model: 491GP

Rated output: 41kw/2800rpm

Rated torque:

161N·m/1800-2200rpm

No. of cylinder:4

Bore×Stroke:91×86mm Displacement:2.237L



### **GCT**

Type:WA5 Model: K25


Rated output: 37.4kw/2300rpm Rated torque:171.2N·m/1600rpm

No. of cylinder:4

Bore×Stroke:89x100mm Displacement:2.488L









# 4.0T/4.5T/5.0T Diesel Forklift Truck



### PRODUCT DESCREPTION

4.0T/4.5T/5.0T Diesel Forklift Truck Feature

1.Environment friendliness

Low noise and exhaust emissions make Noelift forklift environment friendliness.

2.Outstanding comfort

Operation comfort is improved through ergonomic design, enlarged operation space and reasonable layout.

3. Safety and reliability

It is designed to be thougher and more durable

4.Easy maintenance

It is easy to carry out maintenance and thus prolongs truck service life.

5.Excellent working efficiency

The operating performance and efficiency are improved.

## 4.0T/4.5T/5.0T Diesel Forklift Truck Specifiction

Model		Unit	FD40	FD45	FD50			
Power typ	oe .		Diesel					
Rated cap	acity	kg	4000 4500		5000			
Load cent	er	mm		500	<i>*</i>			
Operator	type			Drive in seat				
Max.lift h	eight of fork(standard)	mm	3000	3000	3000			
Height of	mast (standard)	mm	2150	2330	2500			
Free lift h	eight(standard)	mm	150	150	205			
overhead	guard height	mm	2105	2290	2450			
Length wi	th fork	mm	3965/2895	4175/3105	3440			
Front ove	rhang	mm	500	565	590			
Overall w	idth	mm	1410 1480		1995			
Mast tilt a	ngle	deg		6°/12°				
Fork size		mm	1070X130X50	1070X150X50	1070X150X55			
Total weig	ght	kg	5310	6400	8160			
Type of ty	res			Penumatic tires				
T:	Front		250-15-16PR	300-15-18PR	8.25-15-14PR			
Tires	Rear		6.50-10-10PR	7.00-12.12PR	8.25-15-14PR			
Driving Br	ake		hydraumatic pedal					
Parking Br	ake		Mechanical manual					

## 4.0T/4.5T/5.0T Diesel Forklift Truck Engine Option



#### MITSUBISHI

Type:WI3
Model:S6S (EulII)
Rated output:52kw/2450rpm
Rated torque:250N·m/1600rpm
No. of cylinder:6
Bore×Stroke:94x120mm
Displacement:4.996L



#### **PERKINS**

Type:WG3 Model:1104D-44 (EuIII/EPAIII) Rated output:56kw/2200rpm Rated torque:260N·m/1650rpm No. of cylinder:4 Bore×Stroke:105x127mm Displacement:4.44L





Type:GG3
Model:LR4B3
Rated output:57kw/2200rpm
Rated torque:
285N·m/1300-1500rpm
No. of cylinder:4
Bore×Stroke:108x125mm
Displacement:4.578L

# 6.0T/7.0T Diesel Forklift Truck



### PRODUCT DESCREPTION

6.0T/7.0T Diesel Forklift Truck Feature

1.Environment friendliness

Low noise and exhaust emissions make Noelift forklift environment friendliness.

2.Outstanding comfort

Operation comfort is improved through ergonomic design, enlarged operation space and reasonable layout

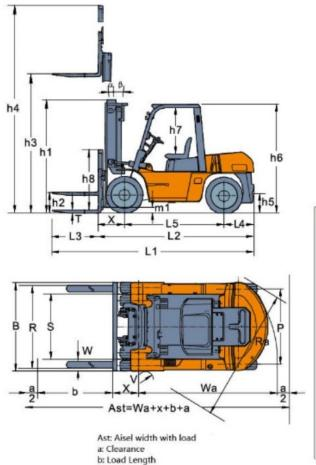
3. Safety and reliability

It is designed to be thougher and more durable

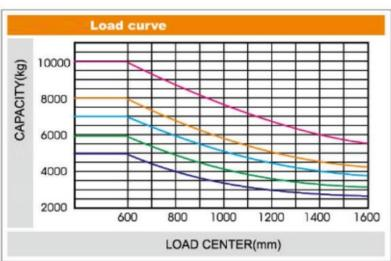
4. Easy maintenance

It is easy to carry out maintenance and thus prolongs truck service life.

5.Excellent working efficiency







## 6.0T/7.0T Diesel Forklift TruckSpecifiction

Model	Unit	FD60	FD70			
Power type		Diesel				
Rated capacity	kg	6000	7000			
Load center	mm					
Operator type		Drive in seat				
Max. lift height of mast with Load-backrest	mm	4380	4380			
Max.lift height of fork(standard)	mm	3000	3000			
Height of mast (standard)	mm	2500	2500			
Free lift height(standard)	mm	205	205			
Height of Load-backrest	mm	1372	1372			
Distance from seat to overhead guard	mm	mm 1045				
overhead guard height	mm	2450	2450			
Length with fork	mm	3500	3580			
Front overhang	mm	590	590			
Rear overhang	mm	660	740			
Wheel base	mm	2250	2250			
Overall width	mm	1995	1995			
Mast tilt angle	deg	deg 6°/12°				
Fork size	mm	1220X150X60	1220X150X70			
Total weight	kg	8640	9340			
Type of tyres		Penumatic tires				

# 6.0T/7.0T Diesel Forklift TruckEngine Option



#### MITSUBISHI

Type:WI3
Model:S6S (EuIII)
Rated output:52kw/2450rpm
Rated torque:250N·m/1600rpm
No. of cylinder:6
Bore×Stroke:94x120mm
Displacement:4.996L



### ISUZU

Type:WF3 Model:A-6BG1QC Rated output:82kw/2000rpm Rated torque: 416N-m/1400-1600rpm No. of cylinder:6 Bore×Stroke:105x125mm Displacement:6.494L



#### **CHAOCHAI**

Type:GH3 Model:CY6102BG Rated output:80.9/2500kw/rpm Rated torque:353N·m/1650rpm No. of cylinder:6 Bore×Stroke:102x118mm Displacement:5.785L



#### **PERKINS**

Type:WG3 Model:1104D-44 (EuIII/EPAIII) Rated output:56kw/2200rpm Rated torque:260N·m/1650rpm No. of cylinder:4 Bore×Stroke:105x127mm Displacement:4.44L



#### **CUMMINS**

Type:WL3
Model:QSB4.5(EuIII/EPAIII)
Rated output:80.9kw/2200rpm
Rated torque:488N·m/1500rpm
No. of cylinder:4
Bore×Stroke:107x124mm
Displacement:4.5L

# 8.0T/10.0T Diesel Forklift Truck



### PRODUCT DESCREPTION

8.0T/10.0T Diesel Forklift TruckFeature

1.Environment friendliness

Low noise and exhaust emissions make Noelift forklift environment friendliness.

2.Outstanding comfort

Operation comfort is improved through ergonomic design, enlarged operation space and reasonable layout.

3. Safety and reliability

It is designed to be thougher and more durable

4.Easy maintenance

It is easy to carry out maintenance and thus prolongs truck service life.

5.Excellent working efficiency

The operating performance and efficiency are improved.

### 8.0T/10.0T Diesel Forklift Truck Specifiction

Model	Unit					
The state of the s	Unit	FD80	FD100			
Powertype		diesel				
Rated capacity	kg	8000	10000			
Load center	mm	600r	nm			
Operator type		drive in	n seat			
Max.lift height of fork(standard)	mm	3000	3000			
Height of mast (standard)	mm	2500	2840			
Free lift height(standard)	mm	205	180			
Height of Load-backrest	mm	1372	1015			
overhead guard height	mm	2450	2560			
Length with fork	mm	3600	4260			
Front overhang	mm	590	720			
Rear overhang	mm	760	740			
Wheel base	mm	2250	2800			
Overall width	mm	1995	2165			
The distance between forks	mm	1840/300	2460/450			
Mast tilt angle	deg					
Fork size	mm	1220X150X75	1220X175X80			
Total weight	kg	9850	12860			
Type of tyres		pneumatic tyres				

## 8.0T/10.0T Diesel Forklift Truck Engine Option



#### ISUZU

Type:WF3
Model:A-6BG1QC
Rated output:82kw/2000rpm
Rated torque:
416N·m/1400-1600rpm
No. of cylinder:6
Bore×Stroke:105x125mm
Displacement:6.494L



### **CUMMINS**

Type:WL3
Model:QSB4.5(EuIII/EPAIII)
Rated output:80.9kw/2200rpm
Rated torque:488N·m/1500rpm
No. of cylinder:4
Bore×Stroke:107x124mm



#### CHAOCHAI

Type:GH3 Model:CY6102BG Rated output:80.9/2500kw/rpm Rated torque:353N·m/1650rpm No. of cylinder:6 Bore×Stroke:102x118mm Displacement:5.785L